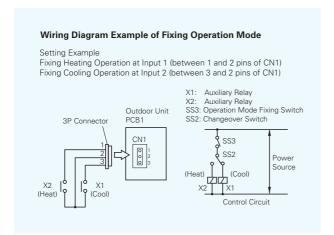
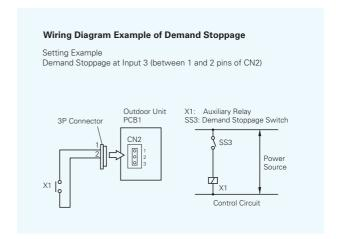
Remote Input/Output

Default Inputs (Open/Closed)

Fix into heating: CN1 (1+2)
Fix into cooling: CN1 (2+3)

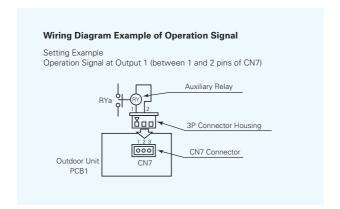


3. Demand Stoppage (0% Capacity): CN2 (1+2)

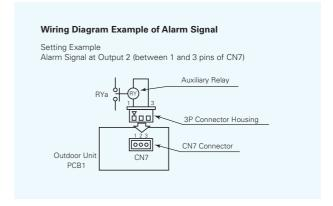


Default Outputs (12V DC)

1. Operation: CN7 (1+2)



2. Alarm: CN7 (2+3)



Other Inputs Available (Requires Programming)

A. Forced Stoppage (All Stop)

B. Demand (capacity) Control 40% / 60% / 70% / 80% / 100%

Other Outputs Available (Requires Programming)

A. Compressor On

B. Defrost

Plug Required

PCC-1A (171-000-241)

