# Air Cooled Packaged Units



COOLING CAPACITY 11.6kW-193.0kW HEATING CAPACITY 10.8kW-213.0kW

## **Over 60 Years Industry Expertise**

Temperzone is dedicated to pioneering innovative new technologies and creating market-leading, easy-to-use solutions that offer precision climate control. Temperzone is ideally positioned to play a partnering role in your commercial projects and to ensure you select the right solutions for your needs. Because our systems are all designed, manufactured and supported using home-grown expertise, you can always rely on the convenience of ready availability and easily accessible application support.

### Our core strengths in Australia & New Zealand



**Research & Development** 

Our design engineers develop local products, that provide innovative solutions designed for Australian and New Zealand conditions.



#### Engineering

We aim to maximise performance by utilising our local team of engineers, who are able to provide the best solution for your applications.



#### Logistics

We work closely with customers to ensure adequate stock is available and delivered when it is needed.



**Local Support** 

Our project engineers work with sales to make sure customers are getting the right product for the job.

## A Flexible Solution For Multiple Spaces

Combine a large commercial floor space and constantly changing cooling or heating loads and you will have a climate control challenge that temperzone's air cooled package units are designed to handle even in the extremes of summer and winter. The OPA (Air cooled package systems) range in capacity from 11.6kW to 193.0kW and offer a wide range of flexibility to meet most applications.





## **Air Cooled Packaged**

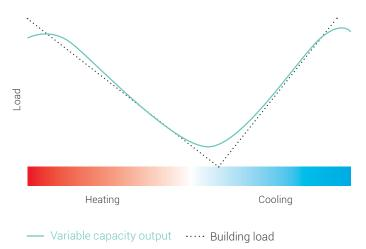
A responsive and adaptive solution, temperzone's ECO Air Cooled system can adjust its own cooling or heating capacity in accordance with changing loads.

Thanks to a high-tech, variable capacity compressor the temperzone ECO unit adapts to suit the requirements in the occupied space. It works hard only when needed, all the while offering the ability to provide optimum comfort. Featuring simple control technology, our systems are easy-to-use.





Variable Compressor Matches Supply and Demand





Eco model only (refer technical data)



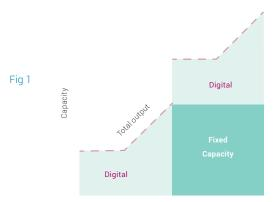
+ Intelligent defrost cycle + Filter rails standard + Easy maintenance access panels & doors + Inbuilt Service GPO + Foil face polyethylene insulation

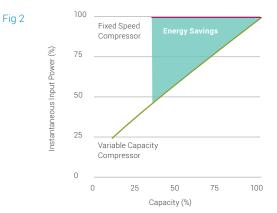
## Precision Load Response Technology

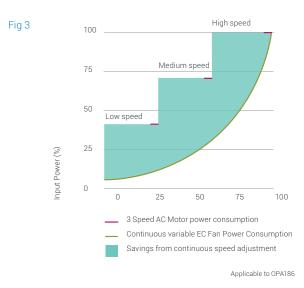
\*Eco models only

### **Efficiency and Comfort**

High levels of comfort and energy savings can be provided regardless of climatic conditions. The use of variable capacity compressors allow a precise load variation response. High response levels to current load conditions are further guaranteed using Electronic Expansion Valves and variable speed control of the indoor and outdoor fans.







#### Compressor

- Continuous modulation enables wide capacity range.
- 1 compressor 40-100%
- 2 compressors 20-100%
- 4 compressors 10-100%
- Modulating compressors have the ability to continue to operate at high ambient conditions without faulting. See figures 1-2

#### EC Fans

2

- Variable speed EC fans giving optimum control of operational and standby airflow. Constant airflow can be achieved, independent of return air and fresh air damper openings or filter resistance.
- Superior fan efficiencies with EC fans.
- Increased energy savings at part load conditions with variable 0-10VDC control See figure 3

### **Electronic Expansion Valve**

- Optimum control of superheat at varying load for outstanding comfort with indoor air temperature and humidity control
- Increased efficiencies by lowering head pressure and optimum feeding of heat exchanger coils See figure 4
- Dry Mode and Super Dry Mode can only be achieved by temperzone ECO units as they utilise optimised Dual Electronic Refrigeration Valve control (IP protected) to achieve exceptional dehumidification performance across the units full operation range. See figure 6

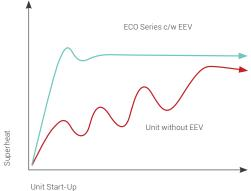
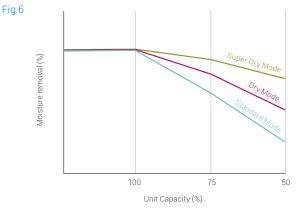
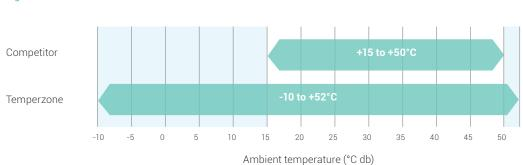


Fig 4

### **4** Variable **Outdoor Fans**

- Extended system operating envelope with fully modulating head pressure control See figure 5
- Increased energy savings at part-load conditions with integrated speed control
- High fan reliability with soft starting and low air noise
- Quiet Mode for noise sensitive applications





#### Fig 5

## **Energy Savings**

With the right application and selection advice, Temperzone ECO Air Cooled technology can lead to substantial running cost savings.

Upgrading air conditioning infrastructure generally involves either:

- 1. Replacing old technology or
- 2. Making a choice between competing modern technologies (STD vs ECO) With the right application and selection advice, energy modelling shows that temperzone Air Cooled technology can lead to substantial running cost savings.

Using ACADs Camel and ACADS Beaver software, annual energy consumption was modelled on a large office supply retailer in Sydney with a total heat load of 148kW.

Energy modelling was based on a system consisting of 3 x OPA 550 rooftop units or their R22 equivalents, with economy cycle dampers fitted. The objective was to examine the energy efficiency of three comparative technologies:

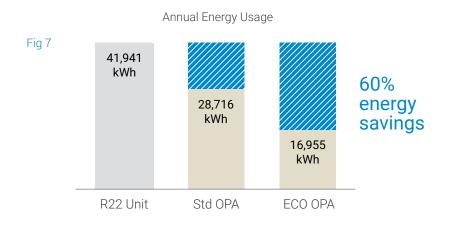
- R22 units with a scroll compressor
- Standard OPA units
- ECO OPA units\*

Hours of operation 6am to 10pm, 7 days.

### Up to 60% Savings Replacing Old Technology

The results revealed the R22 system consumed 125,824 kWh, the Standard OPA system 86,149 kWh, while the ECO system consumed only 50,866 kWh annually.

When we examine individual unit energy consumption we see a substantial 60% energy savings which the OPA 550 ECO achieves over the R22 unit.





One of the most energy-efficient on the market.

## Reduced power usage and lifetime cost of ownership

The energy modelling study revealed the retailer would reduce carbon emissions by utilising energy efficient ECO units over older technology.

While HVAC is essential for creating comfortable and safe working environments, in Australia it's also been estimated to account for 45% of energy usage and 63% of greenhouse gas emissions.

With such serious environmental considerations at stake, system design and equipment selection is critical when replacing equipment and planning new constructions.

Our energy study revealed that replacing R22 units with ECO units dramatically reduces power consumption.





### Your business could make substantial savings by utilising Temperzone ECO technology across your network.

The cost savings generated in our single retail store over the 15 year product life expectancy of our air conditioning units was substantial.

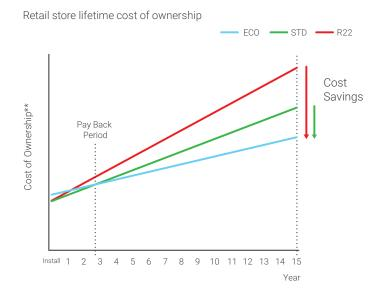
The study revealed a major difference in lifetime cost of ownership\*\* between R22 and ECO units. Significant savings can be attained by replacing old R22 units with ECO technology.

Cost of ownership<sup>\*\*</sup> savings were also significant when choosing to install ECO units over Standard units. Lower running and maintenance costs meant recovering the extra capital and installation cost of fitting ECO units was just over two and a half years.

See figure 9

Our study revealed that replacing R22 units with ECO units provides significantly reduced cost of ownership over the lifetime of the system.

#### Fig 9



\*\* Includes mechanical systems cost (provide/install), yearly service/maintenance costs, and yearly running costs\*.

## **OPA Range Options & Features**

The range of available temperzone options allows you to completely customise your unit, giving you flexibility and ultimate control.

							ECO ULTRA	
Model	OPA 116	OPA 161	OPA 186	OPA 201	OPA 242	OPA 294	OPA 336	
Adjustable Indoor Fan	•	•	٠	•	•	•	•	
Var. speed Condenser Fans	٠	•	•	•	•	٠	٠	
BMS Connection	•	٠	•	•			•	
Epoxy Coated Coil								
Evaporator	٠	٠	٠	•	٠	•	•	
Condenser	•	٠	٠	•	٠	•	•	
Economy Cycle Kit	N/A	N/A	N/A	N/A				
Outside Air Kit	N/A	N/A	N/A	N/A				
Variable Compressor			•	•			•	
Fixed Compressor	•	•	•	•	•	•	N/A	
EC Indoor Fan	٠	•	•	•	•		•	
Compressor Soft Starter							•	
Optional Panel Filters								
50mm	N/A	N/A	N/A	N/A				
100mm	N/A							
Handing Options								
Supply Air								
Return Air	N/A	N/A	N/A	N/A				

FCO ULTRA

D Option

• Standard

		ECO	ECO	ECO	ECO	ECO		
OPA 340	OPA 370	OPA 465	OPA 550	OPA 705	OPA 855	OPA 960	OPA 1370	OPA 2000
٠	٠	•	٠	٠	٠	•	•	•
٠	٠	•	٠	٠	٠	•	•	•
		•	٠	•	•	•		
٠	٠	•	٠	٠	٠	•	•	•
٠	•	•	٠	•	•	•	•	•
		•	٠	•	•	•		
•	•	•	٠	٠	•	•	•	•
		•	٠	٠	٠	•		
N/A	N/A							

## **OPA Range Technical Specifications**

							ECO ULTRA	
Model	OPA 116	OPA 161	OPA 186	OPA 201	OPA 242	OPA 294	OPA 336	OPA 340
Total (Gross) Capacity kW <sup>.</sup>								
Cooling	11.6	16.1	18.6	20.0	23.5	29.5	29.3	34.0
Nett (Rated) Capacity kW*								
Cooling / Heating	11.33 / 10.8	15.55 / 14.4	18.2/16.2	19.76 / 18.08	22.34 /22.1	28.3 / 27.2	28.3 / 27.4	32.5/30.1
EER/COP*								
EER* Cooling	3.35	3.24	3.17	3.14	3.19	3.21	3.34	3.31
COP* Heating	3.58	3.23	3.44	3.33	3.39	3.58	3.28	3.59
Power Supply								
Power Supply	þ		3	Phase - 342 -	436V 50 Hz			••••••
Run Amps / Phase (A/ph.)								
	9/5/5	11 / 7 / 7	12/8/8	13/9/9	13/10/10	18/15/15	13.5/15.5/13	17 / 20 / 17
IP Rating								
	IP 44	IP 44	IP 44	IP 44	IP 44	IP 44	IP 44	IP 44
Compressor								
Number per Unit	1	1	1	1	2	2	2	2
Туре	<b>⊦</b> Hi Eff Sc	iciency <b></b> proll	Hi Efficien	ncy Digital <b></b> proll	<b>⊦</b> 2 x Hi E S(	fficiency <b></b>	DC Inverter	2 x Hi Efficiency Scroll
No. of Refrigeration Circuits	1	1	1	1	2	2	2	2
Refrigerant	R 410A	R 410A	R 410A	R 410A	R 410A	R 410A	R 410A	R 410A
Fans								
Indoor	ŀ	•• Centrifugal /	EC Direct Drive		Plug Fan	Forward Curved	Plug Fan	Forward Curved
Outdoor	ŀ		•••••	Vari Speed Pr	opeller Type	•••••		······
Airflow								
Nominal**	650	815	1000	1100	1400	1600	1700	1800
Maximum	800	1000	1200	1225	1600	2100	2230	2200
Noise Data***								
SPL @ 3 Metres	55	55	59	59	62	57	63	65
Overall Dimensions (mm)								
Length	1110	1160	1160	1230	1675	1780	1781	2058
Width	1200	1200	1200	1200	1567	1490	1468	1625
Height	915	1070	1070	1175	1375	1500	1500	1500
Weight (kg)								
Nett	193	225	235	270	443	516	472	631
Shipping	229	266	276	325	513	595	510	740

NOTES: \*

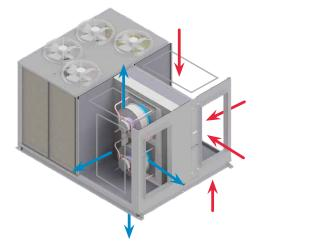
\*\*\* Noise Data measured to BS 848.2: 2014 - Installation Type A - measured in decibels re 1 picowatt \*\*\*\* Units comply with MEPS & or the requirements on the NCC

To AS/NZS 3823 conditions
Supply Airflow at Nominal Conditions

	ECO	ECO	ECO	ECO	ECO		
OPA 370	OPA 465	OPA 550	OPA 705	OPA 855	OPA 960	OPA 1370	OPA 2000
39.1	44.9	54.6	69.7	85.1	96.0	137.0	193.0
09.1	44.5	54.0	05.1	00.1	50.0	131.0	190.0
36.9 / 35.6	43.9 / 41.1	52.9 / 53.4	67.9 / 67.5	79.4 / 78.0	87.9 / 90.0	130.0 / 135.0	184.0 / 213.0
00.57 00.0	10.57 11.1	02.57 00.1	01.5 / 01.0	13.17 10.0	01.57 50.0	100.07 100.0	101.07 210.0
3.23	3.22	2.93	3.30	3.10	2.99	3.16	2.81
3.48	3.62	3.35	3.75	3.28	3.40	4.02	3.55
<b>.</b>			3 Phase - 342	2 - 436V 50 Hz •			
20 / 24 / 20	20 / 26 / 20	29/38/29	33 / 40 / 34	45 / 52 / 45	58 / 66 / 57	75 / 83 / 83	102 / 110 / 110
IP 44	IP 44	IP 44	IP 44	IP 44	IP 44	IP 44	IP 44
2	2	2	2	2	2	4	4
2 x Hi Efficiency Scroll	•1 × Hi	Efficiency Digital x Hi Efficiency Sc	Scroll /	۲۰۰۰۰۰۰۰۰۰ 2 x Hi E Digita	fficiency	۲۰۰۰۰۰۰۰۰۰۰۰۰۰۰۰۰۰۰۰۰۰۰۰۰۰۰۰۰۰۰۰۰۰۰۰۰	fficiency <b></b>
2	2	2	2	2	2	4	4
R 410A	R 410A	R 410A	R 410A	R 410A	R 410A	R 410A	R 410A
Forward Curved	Plug Fan	Plug Fan	Plug Fan	Plug Fan	Plug Fan	Forward Curved	Forward Curved
ł			······ Vari Speed F	Propeller Type  …			••••••
2100	2400	2800	3700	4200	4750	7500	9500
2500	3330	3330	5100	5100	5100	8500	10500
65	68	65	63	63	63	70	62
2080	2344	2344	2902	2902	2902	4668	6248
1670	1949	1949	2149	2149	2149	2425	2430
1550	1634	1737	1859	1859	1859	2377	2430
662	798	878	1105	1133	1129	2297	3070
775	880	960	1193	1221	1240	2477	3220

## **Flexible Handing Options**

32 Flexible handing configurations available to suit the application.



### **Standard Handing**

T	Note: Flexible handing options applicable to ECO units only.

### **Opposite Handing**

Retu	rn Air			Retu	rn Air
Front RH	Down RH		Std configuration	Front LH	Down LH
•		y Air	Front RH	•	
	٠	Supply	Down RH		•

Tables show factory handings. Please contact your Temperzone representative for tailored configurations to suit your project.

### **Additional Options**

Std configuration

Front LH

Down LH

Supply Air



### Economiser Cycle

The Economy Cycle presents significant energy savings. When the outside ambient air is below set point required, the compressor is cycled off, outside air dampers open, and the supply air fan continues to run, bringing cool air in from outside.



### Fresh Air Damper

The Fresh Air Damper allows the introduction of fresh air into the air conditioned space, thereby increasing the amount of oxygen available to the building occupants.



### EC Outdoor Fans

Optional high static outdoor fans allows up to 110pa allowing condenser air to be ducted in applications where the unit is positioned inside.



### EC Plug Fans

Improved efficiency and comfort through the supply of exact airflow requirements with variable airflow technology. Up to 50% more efficient than belt driven fans. Standard in ECO units.

## Control

Temperzone's UC control system makes it easy for an optional thermostat to control the unit and maintain the space at a prescribed temperature.

Controlled via an easy-to-use, wall-mounted controller with optional TZT-100 LCD display panel, the system can be upgraded with features including remote temperature sensors.

- 7-day programmable with 2 events per-day
- Night set back
- After-hours run timer
- Averaging temperature sensor
- Time clock or manual operation

#### **Additional Unit Controller Features**

- Remote On / Off
- Remote Common Fault Alarm
- HP/LP Safety
- Discharge line safety temperature thermostat

No matter how simple or complex the climate control requirements, temperzone can offer a unit that can be integrated into the building air conditioning infrastructure.







## Temperzone Customer Care

Temperzone Customer Care is designed to deliver the highest level of support and accessibility to all our customers. This program provides factory trained technicians with the ability to resolve issues on-site, significantly reducing guesswork from commissioning.

With Temperzone products continually evolving to provide higher levels of efficiency, control and protection we want our customers to have the comfort of knowledge that Temperzone will be there right along-side them for the entire product life cycle.

Temperzone offers a wide range of training courses in application, service and commissioning.







## WiFi Service Utility Tool

WiFi Service Utility (WSU) is a portable control interface that plugs directly into the UC6, UC7 & UC8 board on a Temperzone Air Conditioning Unit. It allows you to monitor a wide range of operational parameters, view fault logs and even take control of the unit. It has its own WiFi network built in and the control and diagnostics are done wirelessly from a smartphone, tablet or notebook PC.

## Temperzone Access App

Designed with simple access to information in mind, our app allows you to browse temperzone product ranges and view product specs - giving you access to detailed information, wherever you are. Create personalised projects and add product information for efficient & effective project management. Search temperzone Access via the App store or Google Play to download today.





www.temperzoneaccess.com



### Temperzone Australia Pty Ltd

#### **ENQUIRIES**

Australia:	sales@temperzone.com.au
New Zealand:	nzsales@temperzone.com
Singapore:	sales@temperzone.com.sg

700

00

#### AUSTRALIA

Sydney:	(02) 8822 57
Adelaide:	(08) 8115 21
Brisbane:	(07) 3308 83
Melbourne:	(03) 8769 76

#### DISTRIBUTORS

Newcastle:	(02) 4962 11
Perth:	(08) 6399 59
Launceston:	(03) 6331 42

#### NEW ZEALAND

(09) 279 5250
(07) 839 2705
(04) 569 3262
(03) 379 3216

#### ASIA

Singapore:	(65) 6733 4292
Shanghai:	(21) 5648 2078

#### (21) 5648 2078

temperzone.	
temnerzone	niz
temperzone.	

